

Enviro-Equipment Inc. 10120 Industrial Drive Pineville NC 28134

Stock#: 744

Status: In stock

Dimensions: 3.5"x3.5"x28.5"

Weight: 10 lbs

Description: QED AP4 Short Top Loader

3/8" inlet/exhaust 1" port ½" barb Composite material



AutoPump[®]

AP4+T Top Inlet, Short

Max. Flow 9 gpm (34 lpm)

O.D. 3.6 in. (9.1 cm)

Length 45 in. (110 cm)

Advantages

- 1. The original automatic airpowered well pump, proven worldwide over 25 years
- 2. The highest flow rates and deepest pumping capabilities in the industry
- 3. Patented, proven design for superior reliability and durability, even in severe applications
- 4. Handles solids, solvents, hydrocarbons corrosive conditions, viscous fluids and high temperatures beyond the limits of electric pumps
- 5. Five-year warranty

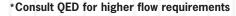


Description

The AP4⁺ Top Inlet Short AutoPump provides maximum capabilities and flow in a top inlet pump for 4" (100 mm) diameter and larger wells with shorter water columns and the need for an elevated inlet, such as pumping total fluids from wells contaminated with LNAPLs. It is offered in optional versions to handle even the most severe remediation and landfill pumping applications, and delivers flow rates up to 9 gpm (34 lpm)*. The AP4+ Short Top Inlet AutoPump is complemented by the most comprehensive selection of accessories to provide a complete system to meet site-specific requirements. Call QED for prompt, noobligation assistance on your pumping project needs.

The AutoPump Heritage

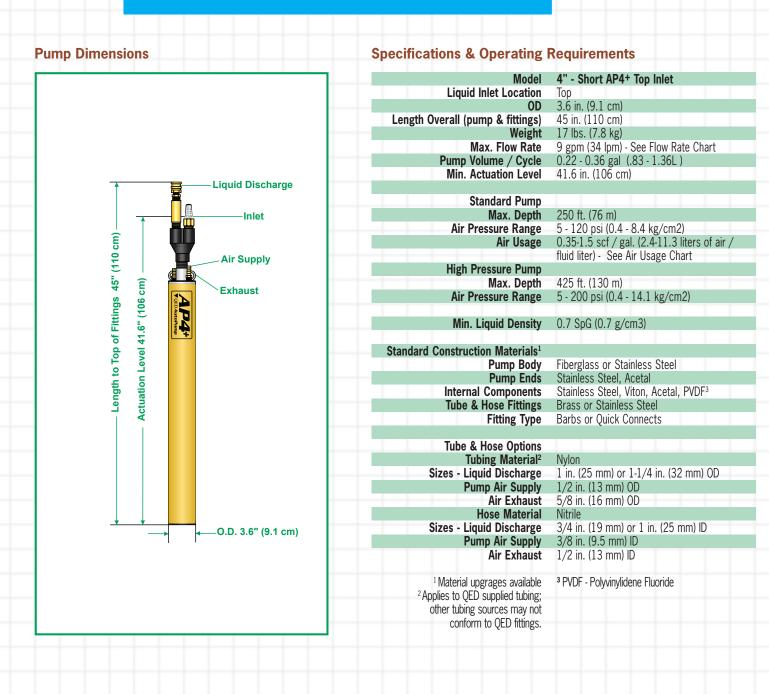
The AP4⁺ Top Inlet Short AutoPump is part of the famous AutoPump family of original automatic air-powered pumps, developed in the mid 1980s specifically to handle unique pumping needs at remediation and landfill sites. Over the years they've proven their durability at thousands of sites worldwide. AutoPumps are designed to handle difficult pumping challenges that other pumps can't, such as hydrocarbons, solvents, suspended solids, corrosives, temperature extremes, viscous fluids and frequent start/ stop cycles. Beyond just the pump, AutoPump systems offer the most complete range of tubing, hose, connectors, wellhead caps and accessories to help your installation go smoothly. This superior pumping heritage, application experience and support back up every AutoPump you put to work on your project.





AutoPump®

Top Inlet, Short AP4+



Standard Application Limits (standard model)

AP4+ AutoPumps are designed to handle the application ranges described below. For applications outside these ranges, consult QED.

Maximum Temperature: 150°F (65°C) pH Range: 4-9 Solvents and Fuels: diesel, gasoline, JP1-JP6, #2 heating oils, BTEX, MTBE, landfill liquids Long and Short AP4+ AutoPumps are warranted for five (5) years: 100% materials and workmanship.

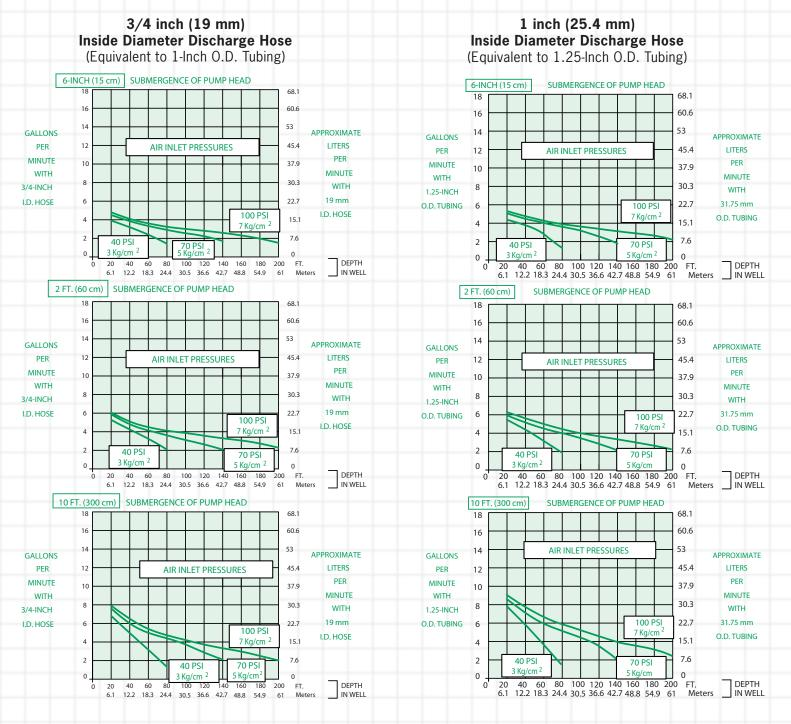
Low-Drawdown AutoPumps are warranted for one (1) year: 100% materials and workmanship.

39

AutoPump[®]

AP4+T Top Inlet, Short

Flow Rates¹

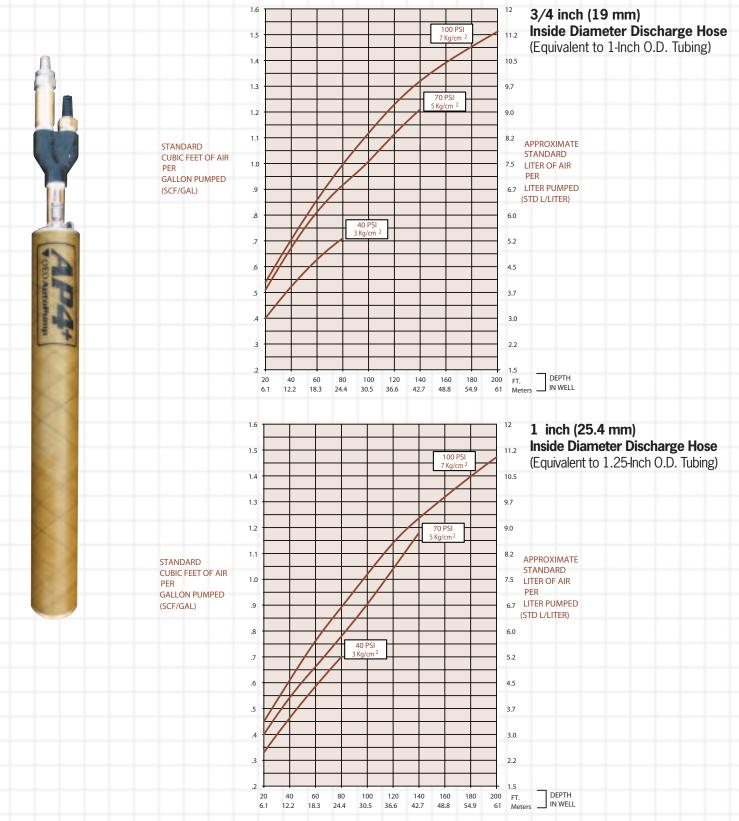


¹FLOW RATES MAY VARY WITH SITE CONDITIONS. CALL QED FOR TECHNICAL ASSISTANCE.



AutoPump® Top Inlet, Short AP4+T

Air Consumption



41